Useful Short Cuts for MOTORISTS

> Suggestions for Quick Repairs and Handy Improvements on Cars Made by Our Readers


served as material for the case. It was cut crossshaped, so that the flaps when folded back form an inch-thick envelope just wide enough and long enough

to house the curtains.

To mount the case, an ordinary wire coat hanger was first straightened and then reshaped to form three small loops. These project through three small holes cut in the upper edge of the

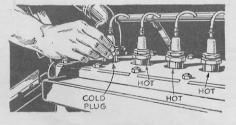
case and hook over three hooks screwed into the wooden framework at the front of the rumble seat compartment. An ordinary slip-buckle strap is used to hold the case closed. If desired, the case can be given a coat of shellac and then painted.

When storing the curtains, all sides should be unfolded and the curtains laid flat in the case. Soft cardboard separators (shirt boards will serve) can be placed between the curtains to prevent them from rubbing together.-M. A. F.



Guards for Hood

N MANY modern cars, the head lamps are so placed that they receive scratches and dents from the front corners of the hood everytime it is raised or lowered. This can be prevented by providing these offending front corners with improvised bumpers made by splitting short lengths of heavy rubber tubing lengthwise and slipping them over the bead that edges the corners of most hoods. If desired, the tubing can be held rigidly in place with cement .- O. B.

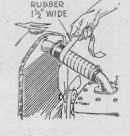


Finding Faulty Plug

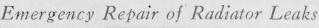
ALTHOUGH many tricks are used to locate a spark plug that is missing, the easiest way that the writer has found requires no tools or homemade testers. Simply start the motor when it is cold and allow it to run until it is warm. Then stop the motor and feel the base of each spark plug. The spark plug that has been missing will be colder than the rest.—E. J. N.


Mending Radiator Hose

WHEN mak-ing an emergency repair on a leaky radiator hose, your first thought will be to use ordinary friction tape. However, if tape is used alone, the heat and water soon dissolve the



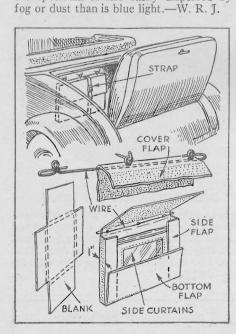
adhesive. A better method is to use a long strip of rubber cut from an old inner tube. Wrap it around the hose in the manner shown. Then apply a layer of friction tape to hold it in place.-J. L.





White of egg beaten to a froth is mixed with quart of water and poured in radiator. It coagulates and will stop a leak

ONE way to stop small leaks in a radiator core is to beat the white of one egg to a froth, mix it with one quart of water, and pour it into the radiator. The writer has found that as soon as the water gets hot, the mixture coagulates and will stop any small leaks that may exist without interfering with the normal circulation of the radiator and cooling system.—K. M.



IVING in a section of the country

to get clear visibility even on the soup-iest nights. Borrowing the idea from the

modern neon beacon, I found that a

smooth sheet of orange or light-red cel-lophane fastened over the lens of each

head lamp with a strong rubber band colored the light just enough to allow it to

pierce the fog. According to experts, the

explanation is that light at the red end of

the spectrum is less easily dispersed by

where fogs are a frequent dan-

ger to those who venture out in

a car, I devised a simple kink

Sheet of orange cellophane over headlamp helps

light pierce fog

Side Gurtain Gase

WHEN I first became the owner of a small roadster, I spent considerable time trying to find some convenient place to stow away the side curtains when they were not in use. At first, I decided on the tool compartment under the front seat, but the tools scratched the celluloid "windows." Finally, I made the simple case shown in the illustration.

A piece of heavy yet flexible cardboard